2016 Ride Quality Awards

Smoothness Matters!!

Smoothness

Smoother pavements <u>extend pavement life</u> by as much as 10% to 25%, resulting in lower costs for maintaining the roads.

As a rule, asphalt pavements are smoother than concrete pavements. Ride Quality Measurements on interstate highways in Oregon and Washington showed that asphalt pavements are on average 33 percent smoother in Oregon and over 50 percent smoother in Washington.

Smoothness Matters!!

Smoothness

Want to save 10% on fuel costs?

A study in Sweden concluded that vehicles traveling on the smoothest roads in that country's network consumed up to 10 percent less fuel than vehicles on their roughest roads. It's simple: smooth roads save fuel.

NDDOT 2016 Ride Quality Results

Project Number	Prime Contractor	Ride Spec	Profile Length	Average IRI
IM-8-029(159)000	CSI	3 Opportunity	11.9	28.4
SNH-1-083(111)111	CSI	3 Opportunity	16.5	31.1
SOIA-5-022(116)920	Martin Construction Inc.	3 Opportunity	4.5	32.6
SOIB-5-085(066)057	Border States Paving	2 Opportunity	18.5	33.5
SOIB-7-085(070)201	Knife River	2 Opportunity	15.6	34.2
NH-RSS-1-003(034)059	Border States Paving	2 Opportunity	25.4	36.1
SOIA-5-085(071)019	Northern Improvement	1 Opportunity	21.4	39.2

Ride Quality Award

2016


Northern Improvement Co.

SOIA-5-085(071)019

First Place

Category: One Opportunity





Ride Quality Award

2016


Border States Paving Inc.

SOIB-5-085(066)057

First Place

Category: Two Opportunity





Ride Quality Award

2016


Knife River Corp.

SOIB-7-085(070)201

Second Place

Category: Two Opportunity





Ride Quality Award

2016


Border States Paving Inc.

NH-RSS-1-003(034)059

Third Place

Category: Two Opportunity





Ride Quality Award

2016

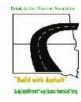
Central Specialties Inc.

IM-8-029(159)000

First Place

Category: Three Opportunity





Ride Quality Award

2016

Central Specialties Inc.

SNH-1-083(111)111

Second Place

Category: Three Opportunity



